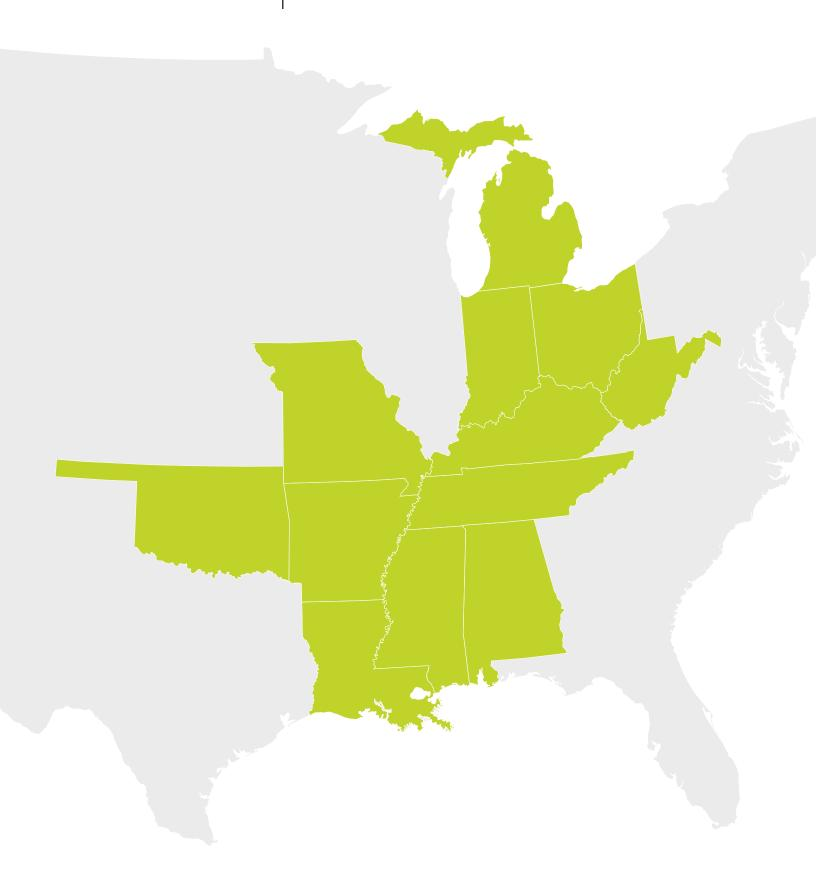


TOBACCO NATION

A CALL TO ELIMINATE GEOGRAPHIC SMOKING DISPARITIES IN THE U.S.



Overview

Smoking prevalence is nearly 50% higher in a group of Midwestern and Southern states compared to the rest of the country, according to Truth Initiative's latest analysis of U.S. states with the highest smoking prevalence. In 12 states - a region we call "Tobacco Nation" that spans Alabama, Arkansas, Indiana, Kentucky, Louisiana, Michigan, Mississippi, Missouri, Ohio, Oklahoma, Tennessee, and West Virginia - both adults (19.2% vs. 13%) and young adults (11.2% vs. 7.6%) have 50% higher smoking prevalence and smoke many more cigarettes per capita annually than people living in other states (on average, 53 vs. 29 packs). That means a smoker living in Tobacco Nation could smoke nearly 500 more cigarettes per year than the average smoker in the rest of the U.S.

In 12 states – a region we call "Tobacco Nation" that spans Alabama, Arkansas, Indiana, Kentucky, Louisiana, Michigan, Mississippi, Missouri, Ohio, Oklahoma, Tennessee, and West Virginia – both adults and young adults have 50% higher smoking prevalence and smoke many more cigarettes per capita annually than people living in other states.

This persistently high prevalence of cigarette use – still the country's leading cause of preventable death and disease – has serious consequences, especially at a time when life expectancy has declined for Americans due to a variety of factors including COVID-19 and opioid overdoses.² Tobacco Nation residents live shorter lives and face a higher risk of dying than other Americans, with an average life expectancy of 76 years compared to 79 years in the rest of the country. Tobacco Nation's greater rates of smoking-attributable death and disease compared to the rest of the U.S. likely contribute to this lower life expectancy.³

Yet it is possible to create a future where these geographic disparities do not exist anymore. According to a separate analysis by Truth Initiative® and HealthPartners Institute, more tobacco policy spending paired with higher cigarette taxes targeted to areas with the highest smoking prevalence can reduce disparities in tobacco use that have existed for decades, bringing adult smoking in Tobacco Nation down to the national average and resulting in considerable health and economic benefits. Specifically, the analysis predicts that implementation of key tobacco policy changes could lead to roughly 100,000 fewer cancer cases, 730,000 fewer hospitalizations, and 170,000 fewer deaths attributed to smoking in the first two decades following policy change as well as saving over \$24 billion in smoking-attributable medical costs and increasing productivity by over \$100 billion.4

Researchers and policymakers have created a road map to end unequal smoking prevalence across the country. Why, then, has it been such a challenge to implement these policies? Disparities

in tobacco prevention and cessation measures in Tobacco Nation are not the fault of the region's residents. Residents of Tobacco Nation have historically supported policies at levels equal to their counterparts in states outside Tobacco Nation. Instead, strong tobacco policies have not gained traction due to a combination of factors, including lack of political will, powerful tobacco industry interference in legislation, and prevention of local jurisdictions from adopting strong tobacco prevention and cessation measures. These obstacles have become evident in recent years as strong local laws restricting the sale of flavored tobacco products, including menthol cigarettes and youth-appealing flavored e-cigarettes, have continued to gain momentum across the country, but very few have been implemented in Tobacco Nation. For example, only three out of nearly 400 flavored tobacco policies in the U.S. have been enacted in Tobacco Nation.5

The research points to a clear need for action: without interventions, adult smoking prevalence in Tobacco Nation states is forecasted to be over 40% higher on average over the next 20 years compared to other U.S. states. 4 Steps taken at the federal level - including the Food and Drug Administration's proposed rules to remove menthol cigarettes and flavored cigars from the market - will likely have large impacts in Tobacco Nation states, but need time to take effect.⁶ In the meantime, local and state level protections including prioritizing tobacco program spending in existing budgets, higher tobacco excise taxes on tobacco products, stronger local tobacco policies supporting smoke-free environments, and restrictions on the sale of flavored tobacco products - are needed to address long-existing inequities in smoking rates and health outcomes in our country.

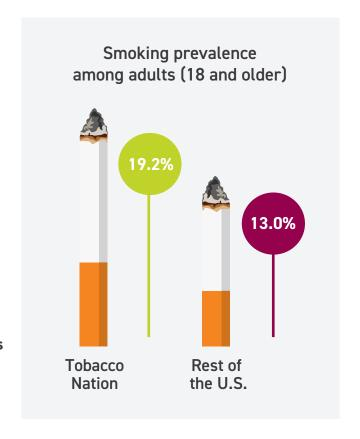
More tobacco policy spending paired with higher cigarette taxes targeted to areas with the highest smoking prevalence can reduce disparities in tobacco use that have existed for decades, bringing adult smoking in Tobacco Nation down to the national average and resulting in considerable health and economic benefits.

An update on Tobacco Nation today

Tobacco use has significantly declined in the U.S., with high school student smoking prevalence dropping from 28% in 2000 to 2% in 2022.^{7,8} Much of this decline is attributed to tobacco policy efforts, including price increases, smoke-free air laws, and youth access restrictions, as well as mass media public education and prevention campaigns.⁹ However, reductions in tobacco use have not occurred equally across U.S. populations and there are substantial geographic and sociodemographic disparities in tobacco use and associated health outcomes. New issues with uneven implementation of local flavored tobacco policies threaten to exacerbate the situation further.

Smoking prevalence in Tobacco Nation remains higher than the rest of the nation

Tobacco use is disproportionately high in several U.S. states - particularly in the South and Midwest. In our 2017 report, "Tobacco Nation: The deadly state of smoking disparity in the U.S.," we highlighted a group of 12 states in this region, all of which had higher smoking prevalence than the national average: Alabama, Arkansas, Indiana, Kentucky, Louisiana, Michigan, Mississippi, Missouri, Ohio, Oklahoma, Tennessee and West Virginia. We called these states with very high smoking prevalence "Tobacco Nation." These states not only have a high prevalence of tobacco use, they also tend to have worse indicators of health, socioeconomic status, and coverage by tobacco policies. Our 2019 follow-up report "Tobacco Nation: An ongoing crisis" found that most smoking, demographic, and health characteristics remained largely unchanged and looked beyond the most current annual



estimates to examine trends in smoking over time. It identified the same 12 states as the first report, plus South Carolina, as states that had consistently ranked in the top 25% of U.S. adult smoking since 2011.

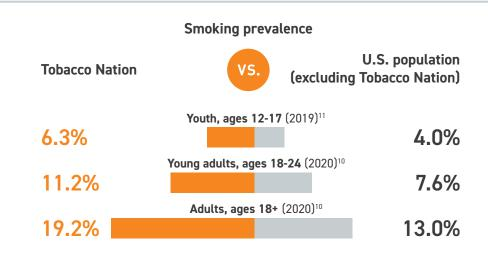
This year, we once again identified areas of the U.S. where smoking prevalence among adults was consistently high between 2011 and 2020. Today, Tobacco Nation is comprised of the same 12 states we identified in 2017— Alabama, Arkansas, Indiana, Kentucky, Louisiana, Michigan, Mississippi, Missouri, Ohio, Oklahoma, Tennessee, and West Virginia — with smoking prevalence within the top quarter of adult smoking prevalence in the country. We flagged three additional states to monitor – Alaska, South Dakota, and Wyoming –

that may be on the verge of joining Tobacco Nation. [ii] While South Carolina, which was included in our last report, still has higher smoking prevalence than the national average, it did not consistently rate in the top 25% of smoking prevalence for states in the period we examined.

Although smoking prevalence has declined across the U.S. since our 2019 report, residents of all ages in Tobacco Nation are still more likely to smoke than residents living in the rest of the U.S. Smoking prevalence is about 50% higher in Tobacco Nation compared to the rest of the U.S. among both adults (19% vs. 13%) as well as young adults (11% vs. 8%). Youth in the region have a higher prevalence of cigarette smoking compared to the rest of the U.S. as well (6% vs. 4% in 2019). [iii] Not only is there a higher smoking prevalence among Tobacco Nation's residents of all ages, they also smoke nearly twice as many cigarettes per capita annually (53 packs vs. 29 packs) than those in the rest of the U.S., amounting to nearly 500 more cigarettes a year.1

With more than 67 million residents, these states include roughly 21% of the U.S. population but represent more than 28% of all adult current smokers in the country. When compared to the rest of the U.S., residents of Tobacco Nation states are less educated, not as financially well-off, and less likely to be employed, especially in white-collar jobs — trends we noted in our first Tobacco Nation report that remain true today. (See "Tobacco Nation demographics" in Appendix.")





What we know about e-cigarette use in Tobacco Nation

Since our first report in 2017, e-cigarettes have grown in popularity among youth and today are used by 14.1% of U.S. high school students.8 E-cigarettes, which come in a variety of youth-appealing flavors, are widely popular across sociodemographic groups, with alarming prevalence of youth use across all parts of the country. However, geographic patterns of adult e-cigarette use are more clear: according to the CDC, nine Tobacco Nation states report adult e-cigarette use prevalence that falls within the top 25% of all U.S. states.

It is not yet clear how youth vaping will contribute to tobacco-related disparities we see in Tobacco Nation states. We do know that the impact of new nicotine products is especially concerning in areas where tobacco use is normalized with high prevalence of adult e-cigarette and cigarette use, and where local or state policy protections are scarce. For example, while hundreds of communities recently enacted flavored tobacco product sales restrictions which include flavored e-cigarettes, only three of these policies have been passed in Tobacco Nation. E-cigarette use in Tobacco Nation presents cause for concern and calls for additional monitoring in the future, especially given strong evidence that young people who use e-cigarettes have much higher odds of later becoming smokers compared to those who have never vaped.¹²

Higher smoking prevalence translates to poorer health

We know that smoking is much more prevalent in Tobacco Nation than other states, so what does that mean for the health of its residents? The numbers show us that where tobacco use is high, tobacco-related health conditions and diseases are high, too. Not only does smoking raise the risk of lung and bronchus cancer, it also raises the risk of developing heart disease. 13 Since our last report, we saw nationwide declines in life expectancy and increases in mortality from conditions like heart disease and cancer.^{3,10,14,15} However, given the number and frequency of cigarettes smoked in Tobacco Nation, it is both dismaying and unsurprising that Tobacco Nation residents are more likely to die from cancer, heart disease, and chronic lower respiratory disease than those living in the rest of the U.S.

More smokers in Tobacco Nation also suffer from other health conditions that accompany tobacco use compared to the general adult smoking population. For example, 26% of smokers in Tobacco Nation report excessive drinking compared to 17% of its total adult population. Smokers in Tobacco Nation also

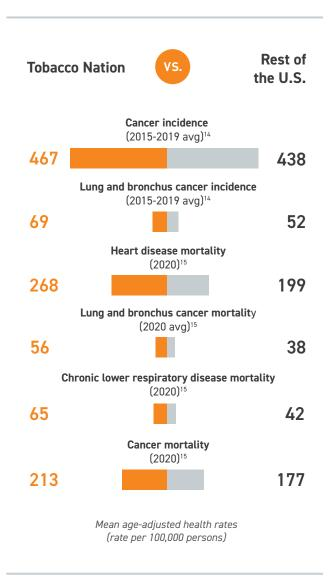
Where tobacco use is high, tobacco-related health conditions and diseases are high, too. Not only does smoking raise the risk of lung and bronchus cancer, it also raises the risk of developing heart disease.

report much higher rates of frequent physical distress, diabetes, poor physical health days, physical inactivity, and chronic obstructive pulmonary disease compared to the total adult population [See "Disease and Health Indicators" in Appendix.]

Life expectancy across geographic areas is highly correlated with preventable health behaviors such as smoking. In cities with highly educated populations, high incomes and high levels of government spending, individuals with low incomes live longer, report greater physical and mental health, and have healthier behaviors. 16 In places where government support is relatively high and public policies encourage better health for all, its poorest residents fare better than similar residents living in other parts of the country. Conversely, in areas with a high prevalence of smoking and low levels of government spending, low-income individuals have the shortest life expectancy. 16 In these areas, the deck is stacked against them. This adds up to a stark reality for residents of Tobacco Nation who are in areas of greatest smoking prevalence and with typically lower levels of government spending. This reality has become even more apparent throughout the COVID-19 pandemic. Tobacco Nation residents live shorter lives than other Americans, with an average life expectancy of 76 years compared to 79 years in the rest of the country.3

Tobacco Nation fares worse in mental health declines

In addition to life expectancy, mental health has declined across the country (in part due to the COVID-19 pandemic) but indicators remain



worse in Tobacco Nation than other U.S. states. Adults in Tobacco Nation more often report poor physical and mental health days and report more frequent mental and physical distress compared to the rest of the U.S. Tobacco Nation's smokers are also more likely to report frequent mental distress (26.9%) than the average Tobacco Nation resident (16.1%). The story is similar for poor mental health days.

This disparity is concerning given the relationship between mental health and nicotine. Individuals with mental health conditions are more likely to report smoking and smoking in greater amounts. ^{17,18} In turn, evidence suggests that nicotine can intensify symptoms of anxiety and depression. ^{19–21} [See side bar "The connection between COVID-19, mental health, and smoking."]

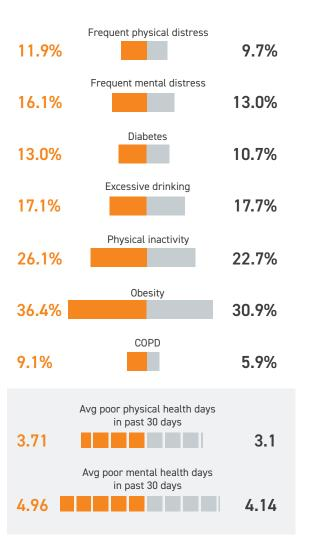
Adults in Tobacco Nation more often report poor physical and mental health days and report more frequent mental and physical distress compared to the rest of the U.S. Tobacco Nation's smokers are also more likely to report frequent mental distress than the average Tobacco Nation resident.

Health and mental health indicators among adult population (2020)¹⁰

Tobacco Nation



United States (excluding Tobacco Nation)



Rate of co-occurence with smoking

The connection between COVID-19, mental health, and smoking

Since our last report, COVID-19 has affected the health of individuals across the globe. From 2019 to 2021, life expectancy in the U.S. declined by 2.7 years – the largest two-year drop since the 1920s – with much of this decline attributed to COVID-19 deaths. In addition, mental health has also declined in the U.S. which seems to have been heightened by COVID-19. This has been particularly true among youth, with 37% of U.S. high school students reporting poor mental health most of the time or always during the COVID-19 pandemic. Against this backdrop of worsening health indicators, disparities persist between Tobacco Nation and other states.

Because the virus that causes COVID-19 attacks the lungs, the pandemic intensified concerns about the impact of smoking on health. Similarly, declines in mental health during the COVID-19 pandemic raise concerns about the relationship between mental health, tobacco use, and difficulties with quitting tobacco. This is especially true in Tobacco Nation, which has some of the highest smoking prevalence in the country. According to CDC data, nine of the 12 Tobacco Nation states fall within the top 25% of state-level COVID-19 death rates.²⁵ Individuals in Tobacco Nation also report poorer mental health, on average, than residents of other states.

We know that smoking can harm mental health, increases the risk of infectious diseases and respiratory infections, and is a major cause of chronic health conditions and cancer. Emerging evidence suggests that people who smoke may be at increased risk of infection and worse outcomes including progressing to critical condition or death from COVID-19.^{26,27} The combination of higher smoking prevalence, poor baseline physical and mental health, and limited access to health care created the perfect storm for COVID-19 to hit – harder than the rest of the nation – a community already beleaguered with health issues. See "COVID-19: the connection to smoking and vaping, and resources for quitting," "Tobacco Nation in the age of COVID-19," and "Colliding Crises: Youth Mental Health and Nicotine Use" for additional information.

Limited access to health care providers remains a concern in Tobacco Nation

Access to affordable healthcare continues to be a problem for Tobacco Nation residents compared with the rest of the nation. Although we found that there are 4% more primary care providers in Tobacco Nation compared with the rest of the U.S. – an increase from past years – this may be because the term "primary care provider" included nurses and physician assistants in addition to physicians. Despite higher numbers of providers, access to these providers may still be limited. Tobacco Nation residents more often avoid healthcare due to its cost and are far more likely to rely on hospital care compared to the rest of the U.S. Once again, the COVID-19 pandemic highlighted these inequities. In 2020, we found that regions with the highest smoking prevalence tend to have more limited hospital capacity compared with regions with low smoking prevalence. See our full report "Tobacco Nation in the age of COVID-19".]

Declines in mental health during the COVID-19 pandemic raise concerns about the relationship between mental health, tobacco use, and difficulties with quitting tobacco. This is especially true in Tobacco Nation, which has some of the highest smoking prevalence in the country. According to CDC data, nine of the 12 Tobacco Nation states fall within the top 25% of state-level COVID-19 death rates. Individuals in Tobacco Nation also report poorer mental health, on average, than residents of other states.

Weak tobacco policies in Tobacco Nation worsen smoking disparities

When it comes to reducing tobacco use and improving health, tobacco policies like smoke-free laws, restrictions on flavored tobacco products, and increased taxes make a big difference. According to the Centers for Disease Control and Prevention, "because tobacco policies take a population-based approach to improving health, policies have the potential to reach groups most

affected by tobacco and reduce disparities," but these policies are largely enacted and enforced at the state and local level, where there is significant variation.³⁰ Overall, states within Tobacco Nation have less restrictive tobacco policies compared to much of the nation – with lower taxes, lower spending, and fewer flavored tobacco and smokefree air policies in place.

A path forward to eliminating smoking disparities in Tobacco Nation

There are many tools in the tobacco prevention and cessation toolbox that could move Tobacco Nation toward lower smoking prevalence, and improved health. A 2017 analysis, for example, found that increases in cigarettes taxes could reduce cigarette consumption by up to 46%.³¹ This is, in part, because price increases reduce initiation of tobacco use among young people and could make smoking more prohibitive for low-income smokers. There is mounting evidence that tobacco policies can reduce tobacco-related disparities among different population subgroups.

A recent analysis by Truth Initiative and HealthPartners Institute finds compelling evidence supporting increased spending on tobacco policies and support for raising cigarette taxes in areas with the greatest smoking disparities. The research shows that closing the gap between adult smoking prevalence in Tobacco Nation and the rest of the U.S. is possible through a combination of increasing spending on tobacco prevention and cessation, and raising cigarette taxes in 13 U.S states with the highest prevalence of smoking. See our full report "Eliminating smoking disparities in Tobacco Nation."

Lower cigarette taxes in Tobacco Nation compared with the rest of the U.S. (2022)³²

Tobacco Nation



U.S. population (excluding Tobacco Nation)



Cigarettes are cheaper in
Tobacco Nation states than
they are in the rest of the U.S.
On average, a pack of cigarettes
costs nearly 20% less in
Tobacco Nation than in other
states, with much of the
difference attributed to lower
state cigarette taxes.

Low taxes in Tobacco Nation make cigarettes cheapest in the nation

Cigarettes are cheaper in Tobacco Nation states than they are in the rest of the U.S. On average, a pack of cigarettes costs nearly 20% less in Tobacco Nation than in other states (\$6.50 compared with \$7.95), with much of the difference attributed to lower state cigarette taxes. The average excise tax on a pack of cigarettes is about half compared to other U.S. states (\$1.11 vs \$2.12).

Cigarette tax data indicate that Tobacco Nation states have increased excise cigarette taxes by an average of only \$0.59 since 2015 compared to an average tax increase of \$1.04 in states outside Tobacco Nation, driving tax disparities between the regions.³³ During this time, proposals to increase cigarette taxes failed in five Tobacco Nation states: Indiana, Michigan, Mississippi, Missouri, and Tennessee.



CIGARETTE PACKS ON AVERAGE ARE NEARLY

20%

CHEAPER
IN TOBACCO
NATION

5.9%

5.0%

Support for strong tobacco policies in Tobacco Nation

Given what we know about their positive impacts, why aren't tobacco policies more widely enacted in Tobacco Nation? It is not because the people who live in this region are uninterested. In fact, in a 2018 Truth Initiative study of support for tobacco policies, residents of Tobacco Nation supported policies at almost exactly the same level as their counterparts in states outside Tobacco Nation. States within and outside of Tobacco Nation reported overwhelming support (73%) for eliminating smoking in restaurants, as well as prohibiting the sale of tobacco near schools (61%). Support for some policies, including requiring tobacco products to be kept out of view in stores where youth shop and requiring stores that sell tobacco to purchase licenses from state or local government, was actually higher in Tobacco Nation than in the remaining states.

Instead, strong tobacco policies in Tobacco Nation have failed to gain traction due to a combination of lack of political will to prioritize strong policies, tobacco industry interference in legislation, and state tobacco policies undercutting stronger local policies. [See "Pre-emption: state policies eroding the efforts of stronger local policies" below.]

Industry interference in cigarette taxes

The struggle to raise cigarette taxes in Tobacco Nation states may be attributed in part to strong tobacco industry interference. For example, in 2022, Altria spent \$198,685 lobbying against bills in Kentucky that would increase the cigarette tax, institute a clean indoor air act, and allow local governments to impose stricter laws around use, display, sale, and distribution of tobacco products and e-cigarettes. Altria has placed first or second in total spending on lobbying in Kentucky in 2019, 2020, and 2022.³⁴ And in Missouri, which has the lowest cigarette excise tax per pack in the nation at 17 cents, the rate hasn't changed in over 25 years.³⁵ A 2020 report by Tom Kruckemeyer, a former economist for Missouri's state Budget Office, points to the fact that 33 of 34 state senators had accepted some tobacco campaign donations, raising concerns about lawmakers' willingness to "prioritize public health over profits."36

The industry's targeting of proposed cigarette tax hikes isn't limited to Tobacco Nation. In 2020, Colorado voters passed a ballot measure that increases the cigarette tax gradually, instead of imposing the tax more quickly as health advocates would have preferred. Altria was heavily involved in negotiating the bill and helped write the ballot measure that resulted in the gradual timeline.³⁷

Spending on tobacco prevention and cessation remains lower in Tobacco Nation states

Research shows that investing in comprehensive tobacco prevention and cessation programs can reduce youth tobacco use, smoking-attributable disease, and health care costs.^{38,39} A 2023 study of the California Tobacco Control Program found that the program prevented the consumption of nearly 16 billion packs of cigarettes from 1989 to 2019, and that spending one more dollar per capita reduced average consumption of cigarettes per adult current smoker by about two packs a

year.⁴⁰ The CDC provides tobacco prevention and cessation expenditure recommendations for each state, which indicate what the state would need to spend to fully fund and sustain a comprehensive tobacco prevention and cessation program.³⁹ The CDC recommends directing these expenditures toward efforts such as prevention campaigns, cessation programs, surveillance, evaluation, and the administration and management of tobacco policies.

Unfortunately, no states meet the CDC's recommended spending level on tobacco prevention and cessation programs, but Tobacco Nation states are doing comparatively worse than others. Overall, Tobacco Nation spends less than 15% of recommended spending on tobacco prevention and cessation programs, which is about half of what states outside of Tobacco Nation spend (30%).⁴¹ Oklahoma is the only state in Tobacco Nation and one of only 10 U.S. states that spends at least 50% of what the CDC recommends the state should spend on tobacco prevention and cessation programs.⁴²

Since our last report, tobacco prevention and cessation expenditures in Tobacco Nation states are largely unchanged. Notable exceptions are Tennessee, which decreased spending by 52%, bringing it to less than 5% of CDC-recommended funding. Tennessee also diverted 100% of its tobacco prevention and cessation funding to COVID-19 efforts in 2022, which led to no funding for tobacco programs the following fiscal year.⁴³ In a bright spot, Louisiana increased expenditures by 92%, but this still only brought the state to 24% of CDC-recommended funding.⁴¹

Flavored tobacco policies slow to gain traction in Tobacco Nation

Flavored tobacco policies have been increasingly adopted to cover gaps in federal regulation and address the rapid proliferation of flavored tobacco products in recent years. These policies are a growing area of tobacco policy action at the state and local level because they can play a key role in reducing youth tobacco use and racial and socioeconomic disparities in tobacco use.44-47 Flavored tobacco products are disproportionately marketed toward youth, racial and ethnic minorities, and low-income communities. 48,49 Flavor policies – especially when comprehensive - have the potential to reduce youth tobacco use and tobacco use disparities. 47-49 According to Truth Initiative data, eight states and 380 local jurisdictions have enacted policies to restrict the sale of flavored tobacco.5

Unfortunately, these policies have not been enacted equally across the U.S. A separate analysis of flavor policies enacted as of June 2022 indicated that less than 1% of Tobacco Nation was covered by flavor policies at that time, compared to 34% in the rest of the U.S. Only three out of nearly 400 flavored tobacco policies in the U.S. have been enacted in Tobacco Nation. This means that nearly all Tobacco Nation residents are exposed to flavored tobacco product marketing, including young people, lowincome individuals, and Black individuals who are overrepresented in Tobacco Nation compared to the rest of the country.

Wide disparities in flavor policy coverage between Tobacco Nation and other states (as of March 31, 2023)⁵

	Tobacco Nation	U.S. excluding Tobacco Nation
Number of flavored tobacco sales policies	3	373
Number of state flavored tobacco sales policies	0	8

Tobacco Nation's lack of flavored tobacco policies are not from lack of trying. Five Tobacco Nation states have unsuccessfully attempted to enact statewide flavor policies. West Virginia tried to pass a law in 2013 prohibiting the sale of all flavored tobacco products (except for menthol and mint flavors), but the bill was struck down by the state's House. In addition, Kentucky, Louisiana, Michigan, and Ohio all drafted bills to restrict the sale of flavored e-cigarettes which were ultimately struck down by state legislators. There are many factors at play in delayed and failed implementation of flavored tobacco policies. Policy makers may be slower to adopt flavored tobacco policies in part because they are relatively new compared to more established policies such as smoke-free air laws. In addition, pre-emption, which is more common in Tobacco Nation states, prevents local jurisdictions in many states from adopting flavor policies.

Tobacco industry opposition to flavored tobacco policies

Industry influence in slowing or halting flavor policies is an issue across the U.S. Tobacco giants Philip Morris International, R.J. Reynolds, and Altria have opposed policies across the country that are proven to decrease cigarette demand and have undermined efforts to enact these types of regulations, such as higher taxes, flavor bans,

graphic warning labels and clean indoor air laws.^{83,84}

The industry spent tens of millions of dollars opposing and delaying implementation of California's 2020 statewide flavored tobacco sales restriction. Despite the opposition, voters overwhelmingly upheld the restriction in November 2022. 50,51 Similarly, Washington County, Oregon passed a flavored tobacco sales restriction in 2021. The industry reacted by forcing it to the ballot, where voters approved of the law. However, the industry took the law to the courts, which issued a preliminary injunction, leaving the law on hold for now. 52,53

The tobacco industry has also attempted to spread fear nationwide that eliminating the sale of menthol cigarettes unfairly targets African Americans and would lead to further criminalization within the community.54 These efforts are not founded in fact or evidence. R.J. Reynolds, the maker of the leading menthol cigarette brand, Newport, recruited prominent African Americans including the civil rights leaders Rev. Al Sharpton and Rev. Horace Sheffield to oppose efforts to eliminate menthol cigarettes. 55,56 In a 2022 report by the Bureau of Investigative Journalism, Sheffield expressed concerns about the tobacco industry's pattern of coercing under-funded organizations into supporting efforts that harm the well-being of Black communities.56

Policymakers in Tobacco Nation are slow to pass smoke-free air policies

Comprehensive smoke-free laws are also essential to reducing tobacco use and improving health. One national estimate showed that indoor smoke-free policies in workplaces alone would result in 725,000 smokers quitting in the first year.³¹

Studies have shown that smoke-free air laws were successful in Tobacco Nation. Indiana's law prohibiting smoking in restaurants and non-hospitality workplaces was followed by a 16% reduction in adult smoking,⁵⁷ and county-level smoke-free air laws in Kentucky were associated with lower smoking prevalence – especially among youth.^{58,59}

Much like other tobacco policies in Tobacco Nation, the region also features less coverage by smoke-free air policies. Collectively, 47% of Tobacco Nation residents are covered by comprehensive smoke-free policies compared to 64% of the rest of the U.S. Since our previous report, two states - New Mexico and Colorado have passed smoke-free policies in workplaces, restaurants, and bars, bringing the total number of states with 100% smoke-free policies to 28. Unfortunately, no new states enacted smoke-free air legislation in Tobacco Nation, despite efforts from seven states to pass a policy. Michigan and Ohio remain the only Tobacco Nation states prohibiting smoking in workplaces, restaurants, and bars.

Although local-level comprehensive smoke-free policies were enacted in both Tobacco Nation and other U.S. states since our last report, policies were more frequently implemented outside of Tobacco Nation. Tennessee was the only Tobacco Nation state to enact local comprehensive smoke-free legislation, bringing the total number of Tobacco Nation states with local smoke-free policies from seven to eight, while outside of Tobacco Nation the number of states with some local comprehensive smoke-free policies has more than doubled.

The CDC reported that comprehensive smoke-free laws can benefit "people from all socioeconomic, educational and racial/ethnic backgrounds equally by increasing places where people are protected from tobacco smoke." ⁶⁰ These findings signify the importance of comprehensive smoke-free policies being passed at the local and state level and highlight the need for more state and local smoke-free policies in Tobacco Nation.

U.S. population covered by smokefree laws (2020)61

	Tobacco Nation		U.S. excluding Tobacco Nation			
Type of law	# of states with statewide coverage	# of states with some local coverage*	% of population covered	# of states with statewide coverage	# of states with some local coverage*	% of population covered
Workplaces, restaurants and bars	2	8	47%	26	8	64%
Workplaces	4	6	61%	29	8	79%
Restaurants	4	6	62%	32	7	83%
Bars	2	8	48%	29	8	72%
Any smoke-free laws	4	6	63%	33	6	87%

^{*}Does not include states with statewide coverage

Pre-emption prevents implementation of strong local policies

Several U.S. states – including many in Tobacco Nation – prohibit local jurisdictions from enacting tax, smoke-free, flavor, and other types of policies, via a limitation called pre-emption. ⁶² Pre-emption ultimately leads to jurisdictions being restricted from implementing protections that promote the health of their residents, and is a key barrier to effective tobacco policies in Tobacco Nation.

Local policies can generate significant population coverage by tobacco policies that may not be present at the state level. This is evident in our finding that nearly 50% of Tobacco Nation residents are covered by comprehensive smokefree laws, despite only two states having statewide comprehensive smoke-free laws.

Pre-emption ultimately leads to jurisdictions being restricted from implementing protections that promote the health of their residents, and is a key barrier to effective tobacco policies in Tobacco Nation.

There is constant back and forth between states and local jurisdictions as they pass tobacco legislation at odds with each other. Local jurisdictions in Tennessee were unable to prohibit smoking in age-restricted venues until the state enacted a policy reversing this in 2022.63 In 2021, Tennessee passed a law which adds e-cigarettes to the state's smoke-free law, but also pre-empts future laws on e-cigarettes, including flavored e-cigarette restrictions and laws relating to e-cigarette taxes, marketing, and retail licensing.64 Arkansas enacted a law in 2019 preventing local jurisdictions from enacting tax and youth access laws stricter than state-level laws.65 In 2022, after Columbus, Ohio passed a flavored tobacco product law, the legislature passed a bill that would preempt local governments from enacting stricter tobacco laws than the state, though the bill was ultimately vetoed by the governor.66 Other preemption policies were proposed but did not pass in Louisiana, Missouri, and West Virginia. Localities must be able to enact strong tobacco policies that protect and improve the health of their residents. Until pre-emption is removed, it will remain a significant barrier to improving the health of Tobacco Nation.

Call to action

Although tobacco policies are proven to decrease tobacco use.9 these policies have not been consistently adopted and implemented across the country, leaving Tobacco Nation residents unprotected by fundamental tobacco prevention and cessation measures. The result is continuing high prevalence of tobacco use in the region. New policies such as flavored tobacco restrictions that include e-cigarettes gaining traction outside of Tobacco Nation and greater declines in mental health within the region compared to the rest of the U.S. mean that Tobacco Nation states are at risk of falling even further behind while other states move quickly to protect their resident's health from the consequences of tobacco use. Without action, the gulf between tobacco use prevalence in Tobacco Nation and the rest of the U.S. will persist, along with the associated health and economic disparities that accompany tobacco use.

Although tobacco policies are proven to decrease tobacco use, these policies have not been consistently adopted and implemented across the country, leaving Tobacco Nation residents unprotected by fundamental tobacco prevention and cessation measures.

There is hope, however. Research shows that increasing spending on tobacco prevention and cessation programs, paired with raising cigarette taxes, could reduce adult smoking disparities in Tobacco Nation to levels on par with the rest of the country. If implemented, these key tobacco policy changes could also lead to substantial reductions in smoking-attributable disease, death, and health care costs and increase economic benefits.

It is especially important that states do everything they can to push forward policies that protect their residents. Tobacco Nation's elected officials should prioritize the health of their residents.

Ending the fight against tobacco can start with a series of fundamental tobacco policies and interventions. Here is what we know works:

Greater funding for tobacco prevention and **cessation programs:** The recent significant decline in smoking prevalence in the U.S. has erroneously led many in the general public, as well as those in public and private leadership, to believe tobacco is largely "solved," or at least "addressed," in our nation. As a result, both government and private funding of tobacco prevention and cessation efforts have languished or been redirected elsewhere. 41,42 Among private funders, there is a perception that the public sector is adequately dealing with the issue and that the need and opportunity for impact is greater outside the U.S. We must correct this assumption and adequately invest our dollars into programs that work. Investment in tobacco prevention and

cessation measures remains one of the most efficient public health interventions for saving and improving lives, with a large return on investment. This is especially true for Tobacco Nation, given its disproportionate share of the smoking population.

- Higher tobacco excise taxes: We know
 that taxes work to discourage tobacco use,
 particularly among lower socioeconomic
 groups and younger individuals.^{67,68} Tobacco
 taxes can also help to address the price
 disparity, where current cigarette prices
 constitute a relatively minor percentage of
 disposable income compared with cigarette
 prices around the world.
- Strong flavor policies: Flavors play a significant role in drawing youth and young adults to tobacco products. Tobacco product manufacturers aggressively market flavored products in several ways, including by emphasizing flavors in advertisements, paying to place them on store countertops, using colorful images on packaging and introducing new and limited-edition flavors.⁶⁹ While several localities in California, Illinois, Massachusetts, Minnesota, New York and Rhode Island have restricted the sale of flavored tobacco products in some way, only three localities in Tobacco Nation have done so. State and local governments within Tobacco Nation should enact policies that restrict the sale of flavored tobacco products, including menthol, mint and wintergreen flavors. For examples of successful state and local efforts to prohibit the sale of flavored tobacco products, see our flavors fact sheet.
- Reversing pre-emption: Strong local policies are essential to ensure that tobacco policies

Research shows that increasing spending on tobacco prevention and cessation programs, paired with raising cigarette taxes, could reduce adult smoking disparities in Tobacco Nation to levels on par with the rest of the country.

have the greatest reach. Localities should be allowed to enact stronger policies than the state level. In addition, efforts must be made to ensure future state laws do not introduce other forms of tobacco policy pre-emption.

- Smoke-free policies: Everyone deserves clean air, but just over 50% of the entire population of the U.S. is covered by comprehensive smoke-free air laws. 61 The fact that only two out of 12 states in Tobacco Nation can guarantee an individual the right to clean air on the job, in a restaurant and at a bar, is an inequity that needs to be rectified.
- Public education: Research has consistently demonstrated that tobacco-related public education campaigns save lives, promote quit attempts, reduce youth smoking initiation, lower health costs and blunt the impact of tobacco industry marketing. 69-72 Effective public education campaigns are adequately funded, guided by scientific research and use multiple media channels to communicate messages that shift knowledge and attitudes to support policy initiatives designed to reduce tobacco use among a target audience. 73

- Quitting services: Access to quitting tobacco services can dramatically reduce tobacco use and encourage quitting. The U.S. Public Health Service recommends that treating tobacco use should become part of routine health care for all smokers. States should include the full range of tobacco treatments in their Medicaid policies and provide robust quitting resources for their residents. Policy changes like greater spending on tobacco prevention and cessation and higher excise taxes must be paired with quitting support to be effective.
- Point-of-sale policies: Tobacco companies continue to use the retail environment as a way to encourage smoking behavior through product displays and placement, exterior and interior advertisements and promotional and price incentives to consumers. 69,76-78

 Youth are particularly affected by this type of marketing. 69,79,80 State and local governments within Tobacco Nation should enact point-

of-sale policies, such as keeping tobacco products behind the counter and tobacco promotional materials above the eye level of children to restrict accessibility of tobacco for children and teens, and prohibiting tobacco sales in pharmacies. For examples of other successful state and local efforts to limit tobacco exposure to youth in the retail environment, see our Point-of-Sale Fact
Sheet and Policy Resource.

Tobacco Nation's risk of death and disease exacts too great a cost. Tobacco use kills almost half a million people in the U.S. and costs the country more than \$300 billion per year, according to the CDC. 9,81,82 As a nation, we must protect everyone from these harms by reducing smoking everywhere, but particularly among the hardest-hit region of Tobacco Nation. No longer can we accept the country within a country phenomenon. The residents of Tobacco Nation have the right to live healthy, smoke-free lives just as the rest of the country.

Tobacco Nation's risk of death and disease exacts too great a cost. Tobacco use kills almost half a million people in the U.S. and costs the country more than \$300 billion per year, according to the CDC. As a nation, we must protect everyone from these harms by reducing smoking everywhere, but particularly among the hardest-hit region of Tobacco Nation. No longer can we accept the country within a country phenomenon. The residents of Tobacco Nation have the right to live healthy, smoke-free lives just as the rest of the country.

References

- The Tax Burden on Tobacco, 1970-2019 | Chronic Disease and Health Promotion Data & Indicators. Accessed June 9, 2023. https://chronicdata.cdc.gov/Policy/The-Tax-Burdenon-Tobacco-1970-2019/7nwe-3aj9
- Life Expectancy in the U.S. Dropped for the Second Year in a Row in 2021. Published August 31, 2022. Accessed June 9, 2023. https://www.cdc.gov/nchs/pressroom/ nchs_press_releases/2022/20220831.htm
- Arias E, Xu J, Tejada-Vera B, Bastian B. U.S. State Life Tables, 2019. National Center for Health Statistics (U.S.); 2022. doi:10.15620/cdc:113251
- 4. Eliminating smoking disparities in Tobacco Nation.
 Accessed June 9, 2023. https://truthinitiative.org/
 research-resources/smoking-region/eliminating-smokingdisparities-tobacco-nation
- Local restrictions on flavored tobacco and e-cigarette products. Accessed June 9, 2023. https://truthinitiative. org/research-resources/emerging-tobacco-products/local-restrictions-flavored-tobacco-and-e-cigarette
- Commissioner O of the. FDA Proposes Rules Prohibiting Menthol Cigarettes and Flavored Cigars to Prevent Youth Initiation, Significantly Reduce Tobacco-Related Disease and Death. FDA. Published June 27, 2022. Accessed June 9, 2023. https://www.fda.gov/news-events/pressannouncements/fda-proposes-rules-prohibiting-mentholcigarettes-and-flavored-cigars-prevent-youth-initiation
- Youth Tobacco Surveillance --- United States, 2000.
 Accessed May 19, 2023. https://www.cdc.gov/mmwr/preview/mmwrhtml/ss5004a1.htm
- Park-Lee E. Tobacco Product Use Among Middle and High School Students — United States, 2022. MMWR Morb Mortal Wkly Rep. 2022;71. doi:10.15585/mmwr.mm7145a1
- United States Surgeon General. The Health Consequences of Smoking -- 50 Years of progress: A Report of the Surgeon General: (510072014-001). Published online 2014. doi:10.1037/e510072014-001
- Department of Health and Human Services, Centers for Disease Control and Prevention. Behavioral Risk Factor Surveillance System Survey Data. Published online 2020.
- Department of Health and Human Services, Centers for Disease Control and Prevention. Youth Risk Behavior Survey Data. Published online 2019.
- Hair EC, Barton AA, Perks SN, et al. Association between e-cigarette use and future combustible cigarette use: Evidence from a prospective cohort of youth and young adults, 2017–2019. Addictive Behaviors. 2021;112:106593. doi:10.1016/j.addbeh.2020.106593

- Health Effects of Cigarette Smoking. Centers for Disease Control and Prevention. Published August 19, 2022.
 Accessed June 9, 2023. https://www.cdc.gov/tobacco/data_statistics/fact_sheets/health_effects/effects_cig_smoking/index.htm
- State Cancer Profiles. Accessed June 9, 2023. https:// www.statecancerprofiles.cancer.gov/
- NCHS Pressroom Stats of the States. Published February 2, 2023. Accessed June 9, 2023. https://www.cdc.gov/ nchs/pressroom/stats_of_the_states.htm
- Chetty R, Stepner M, Abraham S, et al. The Association Between Income and Life Expectancy in the United States, 2001–2014. JAMA. 2016;315(16):1750-1766. doi:10.1001/ jama.2016.4226
- Vital Signs: Current Cigarette Smoking Among Adults Aged
 18 Years with Mental Illness United States, 2009–2011.
 Accessed June 9, 2023. https://www.cdc.gov/mmwr/preview/mmwrhtml/mm6205a2.htm
- 18. Schroeder SA. Smoking cessation should be an integral part of serious mental illness treatment. *World Psychiatry*. 2016;15(2):175-176. doi:10.1002/wps.20332
- Plurphanswat N, Kaestner R, Rodu B. The Effect of Smoking on Mental Health. Am J Health Behav. 2017;41(4):471-483. doi:10.5993/AJHB.41.4.12
- Kutlu MG, Gould TJ. Nicotine modulation of fear memories and anxiety: Implications for learning and anxiety disorders. *Biochem Pharmacol*. 2015;97(4):498-511. doi:10.1016/j.bcp.2015.07.029
- Lechner WV, Janssen T, Kahler CW, Audrain-McGovern J, Leventhal AM. Bi-directional associations of electronic and combustible cigarette use onset patterns with depressive symptoms in adolescents. *Prev Med*. 2017;96:73-78. doi:10.1016/j.ypmed.2016.12.034
- Arias E, Ahmad FB. Provisional Life Expectancy Estimates for 202.
- 23. Blanchflower DG, Bryson A. Covid and mental health in America. *PLOS ONE*. 2022;17(7):e0269855. doi:10.1371/journal.pone.0269855
- 24. Jones SE. Mental Health, Suicidality, and Connectedness Among High School Students During the COVID-19 Pandemic — Adolescent Behaviors and Experiences Survey, United States, January–June 2021. MMWR Suppl. 2022;71. doi:10.15585/mmwr.su7103a3
- CDC. COVID Data Tracker. Centers for Disease Control and Prevention. Published March 28, 2020. Accessed June 9, 2023. https://covid.cdc.gov/covid-data-tracker

- Patanavanich R, Glantz SA. Smoking Is Associated With COVID-19 Progression: A Meta-analysis. *Nicotine & Tobacco Research*. 2020;22(9):1653-1656. doi:10.1093/ntr/ntaa082
- FDA Says Smokers May Have Higher Risk of Catching Covid-19. Bloomberg.com. https://www.bloomberg.com/ news/articles/2020-04-21/fda-now-says-smokers-mayhave-higher-risk-of-catching-covid-19. Published April 21, 2020. Accessed June 9, 2023.
- United Health Foundation. America's Health Rankings.;
 2020. https://assets.americashealthrankings.org/app/uploads/annual20-rev-complete.pdf
- 29. Tobacco Nation in the age of covid-19. Accessed June 9, 2023. https://truthinitiative.org/research-resources/smoking-region/tobacco-nation-age-covid-19
- Action on Smoking and Health. *Tobacco in America: Leaving the Vulnerable Behind.*; 2017. http://tobaccopolicycenter.org/wp-content/uploads/2017/11/777.pdf
- Feirman SP, Glasser AM, Rose S, et al. Computational Models Used to Assess US Tobacco Control Policies. Nicotine & Tobacco Research. 2017;19(11):1257-1267. doi:10.1093/ntr/ntx017
- 32. Campaign for Tobacco Free Kids. State Cigarette Excise Tax Rates and Rankings.; 2022. https://www.tobaccofreekids.org/assets/factsheets/0097.pdf
- Centers for Disease Control and Prevention. State Tobacco Activities Tracking and Evaluation (STATE) System. Accessed December 12, 2022. https://www.cdc.gov/ statesystem/index.html
- Lobbying spending for the 2021 General Assembly short session is eclipsed only by 2019 record | NKyTribune.
 Accessed June 9, 2023. https://nkytribune.com/2021/06/lobbying-spending-for-the-2021-general-assembly-short-session-is-eclipsed-only-by-2019-record/
- American Lung Association. State Legislated Actions on Tobacco Issues (SLATI). Accessed January 9, 2023. https:// www.lung.org/policy-advocacy/tobacco/slati
- 36. Tom Kruckemeyer: Big Tobacco and Missouri political leaders a love story | Columns | joplinglobe.com. Accessed June 9, 2023. https://www.joplinglobe.com/opinion/columns/tom-kruckemeyer-big-tobacco-and-missouri-political-leaders-a-love-story/article_83dd1921-47bb-50bf-8f1c-272d1b4e6371.html
- Paul J. Emails show negotiations involving Colorado governor, cigarette giant that led to tobacco tax hike. The Colorado Sun. Published January 5, 2021. Accessed June 9, 2023. http://coloradosun.com/2021/01/05/proposition-eejared-polis-colorado-negotiations/
- Maciosek MV, LaFrance AB, St. Claire AW, Keller PA, Xu Z, Schillo BA. The 20-year impact of tobacco price and tobacco control expenditure increases in Minnesota, 1998-2017. PLoS One. 2020;15(3):e0230364. doi:10.1371/journal. pone.0230364

- Centers for Disease Control and Prevention. Best Practices for Comprehensive Tobacco Control Programs: 2014.;
 2014. https://www.cdc.gov/tobacco/stateandcommunity/ guides/pdfs/2014/comprehensive.pdf
- Lightwood JM, Anderson S, Glantz SA. Smoking and healthcare expenditure reductions associated with the California Tobacco Control Program, 1989 to 2019: A predictive validation. *PLoS One*. 2023;18(3):e0263579. doi:10.1371/journal.pone.0263579
- 41. American Lung Associatoin. *State of Tobacco Control 2021*.; 2021. https://www.lung.org/getmedia/2ac1c0ff-ba70-41a1-ad27-e0d9e05eb685/ALA-SOTC-2021
- 42. Campaign for Tobacco Free Kids. *Broken Promises to Our Children.*; 2017. https://www.tobaccofreekids.org/what-we-do/us/statereport
- 43. Campaign for Tobacco Free Kids. *Broken Promises to Our Children: Tennessee State Report.*; 2023. https://www.tobaccofreekids.org/what-we-do/us/statereport/tennessee
- 44. Holmes LM, Lempert LK, Ling PM. Flavored Tobacco Sales Restrictions Reduce Tobacco Product Availability and Retailer Advertising. *Int J Environ Res Public Health*. 2022;19(6):3455. doi:10.3390/ijerph19063455
- 45. Satchell T, Diaz MC, Stephens D, Bertrand A, Schillo BA, Whitsel LP. The impact of two state-level approaches to restricting the sale of flavored tobacco products. *BMC Public Health*. 2022;22(1):1799. doi:10.1186/s12889-022-14172-y
- 46. Welwean RA, Andersen-Rodgers E, Akintunde A, Zhang X. Evaluating the Impact of Strong and Weak California Flavored Tobacco Sales Restriction Policies on the Tobacco Retail Environment. Am J Health Promot. 2022;36(4):687-696. doi:10.1177/08901171211068469
- 47. Evaluation of Statewide Restrictions on Flavored e-Cigarette Sales in the US From 2014 to 2020 | Adolescent Medicine | JAMA Network Open | JAMA Network. Accessed June 9, 2023. https://jamanetwork.com/journals/jamanetworkopen/fullarticle/2788925
- Lee YO, Glantz SA. Menthol: putting the pieces together. Tob Control. 2011;20 Suppl 2(Suppl_2):ii1-7. doi:10.1136/ tc.2011.043604
- Ribisl KM, D'Angelo H, Feld AL, et al. Disparities in tobacco marketing and product availability at the point of sale: Results of a national study. *Prev Med.* 2017;105:381-388. doi:10.1016/j.ypmed.2017.04.010
- LeMee GL, Kambhampati S, Lee I. Track the money flowing into the flavored tobacco ban ballot proposition. Los Angeles Times. Published April 3, 2023. Accessed June 9, 2023. https://www.latimes.com/projects/2022-californiaelection-proposition-31-flavored-tobacco-money-tracker/

- California Prohibits Retailers from Selling Flavored
 Tobacco Products. Accessed June 9, 2023. https://www.cdph.ca.gov/Programs/CCDPHP/DCDIC/CTCB/Pages/CAFlavorTobaccoLaw.aspx
- 52. Flavor Ban Ordinance 878 | Washington County, OR. Accessed June 9, 2023. https://www.washingtoncountyor.gov/public-health/flavor-ban-ordinance-878
- 53. Judge rules against Washington County's ban on flavored tobacco oregonlive.com. Accessed June 9, 2023. https://www.oregonlive.com/washingtoncounty/2022/09/judge-rules-against-washington-countys-ban-on-flavored-tobacco.html
- 54. Unfair and Unjust Practices and Conditions Harm African American People and Drive Health Disparities | Smoking and Tobacco | CDC. Published August 16, 2022. Accessed June 9, 2023. https://www.cdc.gov/tobacco/health-equity/african-american/unfair-and-unjust.html
- Eisenberg A. Sharpton and de Blasio clash over menthols. POLITICO. Published June 12, 2019. Accessed June 9, 2023. https://www.politico.com/states/states/ new-york/albany/story/2019/06/11/de-blasio-backedmenthol-ban-languishes-in-council-amid-pushback-fromsharpton-1055137
- 56. Pastor offered \$250,000 to oppose menthol cigarette ban The Bureau of Investigative Journalism (en-GB). Accessed June 9, 2023. https://www.thebureauinvestigates.com/stories/2022-08-25/pastor-offered-250-000-to-opposementhol-cigarette-ban
- 57. Ong MK, Glantz SA. Cardiovascular health and economic effects of smoke-free workplaces. *The American Journal of Medicine*. 2004;117(1):32-38. doi:10.1016/j. amjmed.2004.02.029
- 58. Christian WJ, Walker CJ, Huang B, Hahn EJ. Effect of Local Smoke-Free Ordinances on Smoking Prevalence in Kentucky, 2002-2009. *South Med J.* 2019;112(7):369-375. doi:10.14423/SMJ.000000000001000
- Rayens MK, McGeeney T, Wiggins AT, et al.
 Smoke-free Ordinances and Youth Tobacco Use in Kentucky. Am J Health Promot. 2022;36(4):673-677. doi:10.1177/08901171211066913
- 60. The Centers for Disease Control and Prevention's Office on Smoking and Health, Center for Public Health Systems Science at Washington University. Health Equity in Tobacco Prevention and Control.; 2015. https://www.cdc.gov/ tobacco/stateandcommunity/best-practices-health-equity/ pdfs/bp-health-equity.pdf
- American Nonsmokers' Rights Foundation. Clean Air Data: Smokefree State Laws and Population Protected by 100% U.S. Smokefree Laws. Published online 2020.
- 62. STATE System Preemption Fact Sheet. Published February 9, 2023. Accessed June 9, 2023. https://www.cdc.gov/statesystem/factsheets/preemption/Preemption.html

- 63. Tennessee General Assembly. Senate Bill 1024.; 2021. https://wapp.capitol.tn.gov/apps/BillInfo/default.aspx?BillNumber=SB1024&GA=112
- 64. Tennessee General Assembly. Senate Bill 1047.; 2022. https://wapp.capitol.tn.gov/apps/BillInfo/Default.aspx?BillNumber=SB1047&qa=112
- 65. Arkansas General Assembly. Act 1071.; 2019. https://www.arkleg.state.ar.us/Acts/FTPDocument?type=pdf&ddBienniumSession=2019%2F2019R&file=Act1071.pdf
- 66. State of Ohio Office of the Governor. Statement of the Reasons for the Veto of Substitute House Bill 513.; 2023. https://content.govdelivery.com/attachments/ OHIOGOVERNOR/2023/01/05/file_attachments/2370608/ Signed%20Veto%20Message%20-%20HB%20513.pdf
- 67. Tobacco taxes as a tobacco control strategy | Tobacco Control. Accessed June 9, 2023. https://tobaccocontrol.bmj.com/content/21/2/172
- 68. Harris JE, Chan SW. The continuum-of-addiction: cigarette smoking in relation to price among Americans aged 15–29. Health Economics. 1999;8(1):81-86. doi:10.1002/(SICI)1099-1050(199902)8:1<81::AID-HEC401>3.0.CO;2-D
- 69. National Center for Chronic Disease Prevention and Health Promotion (US) Office on Smoking and Health. *Preventing Tobacco Use Among Youth and Young Adults: A Report of the Surgeon General*. Centers for Disease Control and Prevention (US); 2012. Accessed June 9, 2023. http://www.ncbi.nlm.nih.gov/books/NBK99237/
- Farrelly MC, Nonnemaker J, Davis KC, Hussin A. The Influence of the National truth campaign on smoking initiation. Am J Prev Med. 2009;36(5):379-384. doi:10.1016/j.amepre.2009.01.019
- 71. Xu X, Alexander RL, Simpson SA, et al. A cost-effectiveness analysis of the first federally funded antismoking campaign. *Am J Prev Med.* 2015;48(3):318-325. doi:10.1016/j. amepre.2014.10.011
- Neff LJ, Patel D, Davis K, Ridgeway W, Shafer P, Cox S. Evaluation of the National Tips From Former Smokers Campaign: the 2014 Longitudinal Cohort. *Prev Chronic Dis*. 2016;13:E42. doi:10.5888/pcd13.150556
- 73. Campaign for Tobacco Free Kids. *Public Education Campaigns Reduce Tobacco Use.*; 2022. https://www.tobaccofreekids.org/assets/factsheets/0051.pdf
- 74. Campaign for Tobacco Free Kids. *Tobacco Cessation Works:*An Overview of Best Practices and State Experiences.;
 2010. https://www.tobaccofreekids.org/assets/factsheets/0245.pdf
- 75. Rady Children's Hospital. *USPHS Clinical Practice Guideline: Treating Tobacco Use and Dependence.*; 2014. https://www.rchsd.org/documents/2014/02/clinical-practice-guideline-treating-tobacco-use-dependence-overview-of-best-practice.pdf/

- 76. Lavack AM, Toth G. Tobacco point-of-purchase promotion: examining tobacco industry documents. *Tobacco Control*. 2006;15(5):377-384. doi:10.1136/tc.2005.014639
- Federal Trade Commission Cigarette Report for 2000.
 Accessed February 23, 2023. https://escholarship.org/uc/item/9w16c3dc
- Role of slotting fees and trade promotions in shaping how tobacco is marketed in retail stores | Tobacco Control. Accessed June 9, 2023. https://tobaccocontrol.bmj.com/ content/10/4/340
- 79. Paynter J, Edwards R. The impact of tobacco promotion at the point of sale: a systematic review. *Nicotine Tob Res.* 2009;11(1):25-35. doi:10.1093/ntr/ntn002
- Robertson L, McGee R, Marsh L, Hoek J. A systematic review on the impact of point-of-sale tobacco promotion on smoking. *Nicotine Tob Res.* 2015;17(1):2-17. doi:10.1093/ ntr/ntu168
- 81. Xu X, Bishop EE, Kennedy SM, Simpson SA, Pechacek TF. Annual healthcare spending attributable to cigarette smoking: an update. *Am J Prev Med.* 2015;48(3):326-333. doi:10.1016/j.amepre.2014.10.012
- 82. Smoking and Mortality Beyond Established Causes | NEJM. Accessed June 9, 2023. https://www.nejm.org/doi/full/10.1056/nejmsa1407211

Appendix

Tobacco Nation Demographics

	Tobacco Nation	U.S. (without Tobacco Nation)
Male	49%	49%
Female	51%	51%
Youth, 10-17	10%	10%
Young adults, 18-24	9%	9%
Hispanic	5%	22%
White	74%	57%
Black	15%	11%
Asian	2%	6%
American Indian and Alaska Native	<1%	<1%
Native Hawaiian and Other Pacific Islander	<1%	<1%
Another race not listed	<1%	<1%
Two or more races	3%	3%

Education and Employment

	Tobacco Nation	U.S. (without Tobacco Nation)
High school education (incl. equivalent)	32%	26%
Bachelor's degree or higher	25%	32%
Below poverty level (%)	15%	12%
Median Household Income	\$53,387	\$68,632
Employment Status	TN (%)	non-TN (%)
In labor force	61%	64%
Employed	95%	95%
Unemployed	5%	5%
Industry Occupation	TN	non-TN
Agriculture	1.74%	1.70%
Manufacturing	14.19%	8.99%
Retail	11.36%	10.95%
Transportation	5.62%	5.47%
Information	1.49%	2.08%
Finance and Insurance	5.74%	6.84%
Professional, scientific, and management, and administrative and waste management services	9.21%	12.37%
Educational services, and health care and social assistance	23.78%	23.18%
Arts, entertainment, and recreation, and accommodation and food services	9.02%	9.49%
Other Services	4.68%	4.86%
Construction	6.32%	6.77%
Wholesale	2.50%	2.56%
Public Administration	4.36%	4.74%

Disease and Health Indicators

	Tobacco Nation general adult population	Tobacco Nation adult smoking population
Frequent physical distress	12%	19%
Diabetes	13%	12%
Excessive drinking	17%	26%
Poor physical health days	3.7%	5.7%
Physical inactivity	26%	36%
Obesity	36%	33%
COPD	9%	19%

[[]i] Tobacco Nation states were identified as those that ranked among the top 25% of adult smoking rates at least eight times between 2011-2020.

[[]ii] These states appeared in the top 25% smoking rates at least three times in the last five years between 2016-2020.

[[]iii] We reference the 2019 youth smoking rate here to be consistent with the most recent state-level data on adult smoking rates published in 2019